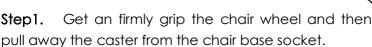
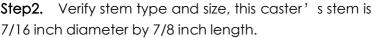
HOW TO REPLACE YOUR CHAIR WHEEL

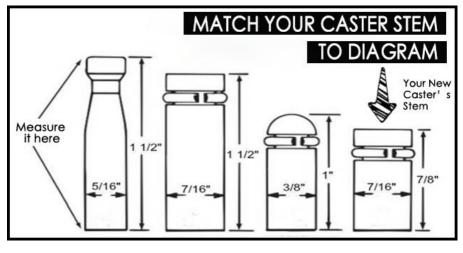
Better utilize an old towel or gloves for safe





When it's stuck, using a flat blade screwdriver or pry bar.





There are various of chair's caster grip ring stem type.

Follow image are the most commonly used stem.

The determination of stem type is an essential factor in determining if the caster would fits your chair.

Measure the length and the diameter of your old stem, the stem top is flat or rounded doen't matter, either will fit.



Scan the code to see how to measure it



Step3. Find your right caster and push in your new caster until it Clicks.



Scan the code to see how to Replace the chair Wheels